

VGI Partners Global Investments Limited (ASX:VG1)

FY19 Investor Briefing – 23 August 2019

VG1 FY19 Business Highlights

Year to 30 June 2019

- \$50.6 million profit after-tax; 18c earnings per share
- Post-tax NTA grew 10.2% to \$2.39 over the year to June 2019 (after fees)
- Post-tax NTA rose further to \$2.45 as at 31 July 2019
- No dividend given primary objective is currently capital gains growth and limited franking credits
- \$300 million equity raising completed in June 2019.
 Entitlement Offer component oversubscribed by 15%
- Access to IPO in VGI Partners Limited (The Manager) made exclusively to participants in the VG1 raising
- Shares in VGI Partners up well over 100% on \$5.50 listing price

Year to 30 June (\$ million)	FY18	FY19
Income		
Net realised and unrealised gains on investments	58.9	86.1
Interest income	2.4	4.9
Dividend and other income	3.5	8.1
Total income	64.8	99.0
Total expenses	(17.4)	(28.6)
Profit before tax	47.4	70.4
Tax	(14.2)	(19.8)
Profit after tax	33.2	50.6

Note: Given VG1's listing in Sep 2017, earnings in FY18 are not representative of a full year of operations

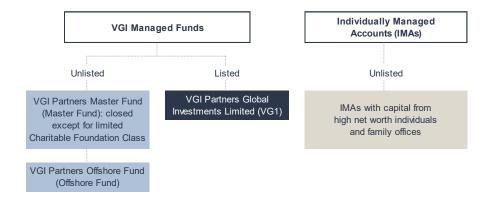


VGI Partners The Manager

VGI Partners (The Manager)

Overview

- Specialist manager focusing on global equities. Long biased, concentrated strategy with selective shorting. Minimal to no leverage utilised
- Post IPO in June 2019, 80% owned by Robert Luciano, Douglas Tynan and Robert Poiner
- 28 staff in Sydney, New York and Tokyo
- Currently deploys a single investment strategy across two unlisted funds (AUD and USD), Individually Managed Accounts (IMAs) and VG1
- The Manager is closed to new investment into its unlisted funds and IMAs. VGI Partners' global long/short equities strategy is now only accessible via investing in VG1 shares or the limited remaining capacity in the Charitable Foundation Class
- Strong track record of Master Fund performance





VGI Partners (The Manager)

Philosophy and Alignment of Interests

Capital Preservation	Do not lose money	
Long-Term Compound Growth	10-15% p.a. net of fees	
Portfolio Concentration	Invest in best ideas	

Alignment of Interests

- The Manager paid for VG1's upfront listing costs, plus VG1's transaction costs in the recent VG1 equity raising
- · All VG1 operating costs (where permitted) paid by the Manager
- Founders of VGI Partners reinvest 100% of their pro-rata amount of VG1 performance fees

Staff

- Prohibited from buying securities outside of the Manager's funds and VGI Partners itself
- The entire investment team invests a material proportion of their net worth in VGI Partners and VGI Partners' funds
- Staff ownership of VGI and VG1



VGI Partners Master Fund

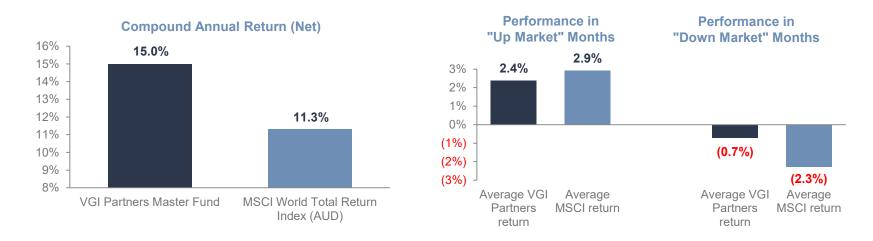
Long-Term Performance Objectives Achieved

Annual Compound Returns (% p.a.) To 30 June 2019	VGI Partners Master Fund Performance	Performance Objective Achieved (10-15% p.a.)
1 year	13.1%	✓
2 year rolling (p.a.)	16.6%	✓
3 year rolling (p.a.)	12.9%	✓
4 year rolling (p.a.)	12.9%	✓
5 year rolling (p.a.)	17.6%	✓
6 year rolling (p.a.)	16.2%	✓
7 year rolling (p.a.)	17.7%	✓
8 year rolling (p.a.)	16.1%	✓
9 year rolling (p.a.)	16.4%	✓
10 year rolling (p.a.)	15.5%	✓
Since inception (p.a.)	15.0%	✓

Source: VGI Partners and Citco Fund Services. Performance is shown after all applicable management and performance fees charged. The VGI Partners Master Fund inception date was 20 January 2009 and the Fund is AUD denominated.



VGI Partners Master Fund: Capital Preservation Performance in Up/Down Months



Source: Citco Fund Services and Bloomberg. Performance is shown after all applicable management and performance fees charged. In the period to 30 June 2019 (a total of 126 months since inception), there has been 78 "up market" months and 48 "down market" months. MSCI = MSCI World Total Return Index (AUD).



VGI Partners Global Investments Limited (ASX:VG1)

VG1 Net Investment Performance Year to 30 June 2019

- Post-tax NTA grew 10.2% to \$2.39 over the year to June 2019
- An increase of 20.3% since inception, or 11.2% compound annual growth
- Post-tax NTA rose further to \$2.45 as at 31 July 2019
- VG1 has traded at an average premium to post-tax NTA of over 4% since listing
- Current discount likely due to rebalancing of VG1 holdings post the concurrent VG1 equity raising and IPO of VGI Partners (The Manager)
- VGI has the capacity to buy VG1 shares on-market and VG1 may also buy to satisfy the performance fee reinvestment mechanism

VG1 Share Price and Post-Tax NTA (\$ per share)



Source: Citco Fund Services and Bloomberg. Performance is shown after all applicable fees and charges. Post-tax NTA is calculated after tax on realised gains/losses, deferred tax assets and deferred tax liabilities, but before allowing for deferred tax liabilities/deferred tax assets on unrealised gains/losses. The NTA after including deferred tax liabilities/deferred tax assets on unrealised gains/losses was \$2.31 per share as at 30 June 2019. Share price and post-tax NTA data has been adjusted for VG1's recent capital raisings (applying an adjustment factor for data pre-rights issue).



VG1 Performance Attribution

Year to 30 June 2019

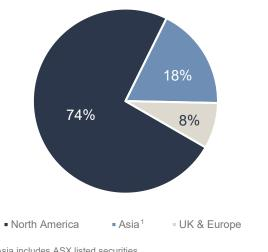
	30 June 2019
VG1 NTA Performance	
Long Investments	6.2%
Short Positions	0.7%
Stock Contribution	6.9%
Currency	3.3%
Net Performance (after all fees)	10.2%

Source: VGI Partners, Citco Fund Services, Bloomberg.

	30 June 2019
Top Long Contributors	
CME Group Inc.	2.4%
MasterCard Inc.	2.2%
Amazon.com Inc.	1.5%
Linde plc	1.3%
Medibank Private Ltd.	1.3%
Colgate Palmolive Co.	1.1%
Total Contribution of Above	9.8%
Largest Long Detractor	
Zillow	-1.6%

VG1 Portfolio Update as at 30 June 2019

Long Portfolio by Location of Exchange Listing



¹ Asia includes ASX listed securities. Source: VGI Partners, Citco Fund Services.

30 June 2019
9%
7%
6%
6%
5%
33%
70%
(18)%
88% (70% + 18%)
52% (70% - 18%)
48%
100%



General Market Commentary

- Due to the low interest rate environment, high-quality businesses continue to trade at valuations which imply unlikely levels of growth into perpetuity, combined with an expectation that interest rates will remain low forever
- We believe market volatility will provide attractive opportunities in the future
- VG1 retains a high level of cash, held in USD



Shareholder Engagement

Please elect electronic communications to stay informed

Investor Letter from the Manager in January and July each year Half-year and full-year result conference calls

AGM in November each year

Annual national roadshow including briefings in Sydney, Melbourne, Adelaide, Perth and Brisbane.

Dates announced soon.

Independent Research

- Zenith
- Independent Investment Research (IIR)

Investor Relations Manager Ingrid Groer, CFA

Phone: 1800 571 917 (inside Australia)

+61 2 9237 8923 (outside Australia)

Email: investor.relations@vgipartners.com



Questions

Disclaimer: VGI Partners Limited (ABN 33 129 188 450) (VGI Partners) is the holder of an Australian Financial Services Licence (No. 321 789) and is SEC Registered. VGI Partners is the manager of VGI Partners Global Investments Limited (VG1) (ABN 91 619 660 721).

The information in this document (Information) has been prepared for general information purposes only and without taking into account any recipient's investment objectives, financial situation or particular circumstances (including financial and taxation position). The Information does not (and does not intend to) contain a recommendation or statement of opinion intended to be investment advice or to influence a decision to deal with any financial product nor does it constitute an offer, solicitation or commitment by VGI Partners or VG1.

The Information contains certain forward-looking statements that involve a number of risks and uncertainties. VGI Partners and VG1 have based any forward-looking statements on current expectations and projections about future events, based on the information currently available to them. Recipients are cautioned not to place undue reliance on these forward-looking statements. Whilst due care has been used in the preparation of forward looking statements, actual results may vary in a materially positive or negative manner. Forecasts and hypothetical examples are subject to uncertainty and contingencies outside VGI Partners' and VG1's control. Past performance is not a reliable indication of future performance.

It is the sole responsibility of the recipient to consider the risks connected with any investment strategy contained in the Information. Neither VGI Partners nor VG1 nor any of their related parties, respective directors, employees, officers or agents accepts any liability for any loss or damage arising directly or indirectly from the use of all or any part of the Information. Neither VGI Partners nor VG1 represent or warrant that the Information in this document is accurate, complete or up to date and accepts no liability if it is not. Neither VGI Partners nor VG1 is under an obligation to update the Information and neither undertakes to do so. VGI Partners and VG1 both strongly suggest that investors obtain professional advice prior to making an investment decision.

The Information may not be reproduced, disseminated, quoted or referred to, in whole or in part, without the express consent of VGI Partners and VG1. Not for distribution in the United States.